gn sign gnat knife knife kneel knock knotted unknown

wrist
wrong
writing
wrench
wrecker

ck slick rack knock wrecker checking whole whom whose



Read each word and listen to the sound of the underlined letter. Use the Word Bank to find a word with the same sound. Write the words.

Word Bank					
sign	slick	kneel	whole	wrong	

- 1. <u>r</u>each
- 2. <u>h</u>undred _____
- 3. coach _____
- 4. never _____
- 5. <u>n</u>eighbor _____



Use the consonant sounds in the box to help with the pronunciation of words with silent letters. Write each word.

Word Bank /r/= wrist /k/= slick /h/= whole /n/= sign, kneel

- 6. /'nat/
- 7. /'rong/ _____
- 8. /'nīf/ _____
- 9. /'rak/ _____
- 10. /'hōom/ _____
- 11. /'slik/ _____
- 12. /'rench/ _____



sign slick qnat rack knife kneel wrist knock whole whom whose wrong writing knotted wrench wrecker unknown checking object directions Name _____



Spelling Lesson 13

whose sign slick wronq qnat writing rack knotted knife wrench wrecker kneel unknown wrist checking knock whole object whom directions

Lesson 14

fifth weather then watched than matches which branches wheel sandwich shelter telephone kitchen dashboard catcher photograph children recess whether subject

Lesson	15

oily looked loyal rejoice hood spoiled royal pointed destroy voice enjoyed coins crooked annoy understood brook divided joining choice exercise

Test Date: _____

Test Date: _____

Test Date: _____

Lesson 16

sounded count louder however cloudy outdoors frown surround household towels downtown power playground drown crowd outstanding different pounds probably browse

Lesson 17

bought loss also lawyer stall authors haul naughty fault yawned often daughter rainfall awesome almost thoughtful always beside caught distance

Test Date: _____

Lesson 18

Review Lessons 13–17

Test Date: _____

The Test Dates may be subject to change.

Test Date: _____


Cross Out

Mark an X on the silent letter in each word. Write each word. The first one is done for you.

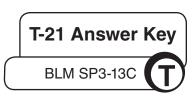
BLM SP3-13B

Each word has two silent letters. Mark each silent letter with an X. Write each word.

The bold letters are not scrambled. Unscramble the other letters and combine them with the bold letters to form a word found above. Write each word. The first one is done for you.







Read each word and listen to the sound of the underlined letter. Use the Word Bank to find a word with the same sound. Write the words.

Word Bank sign slick kneel whole wrong

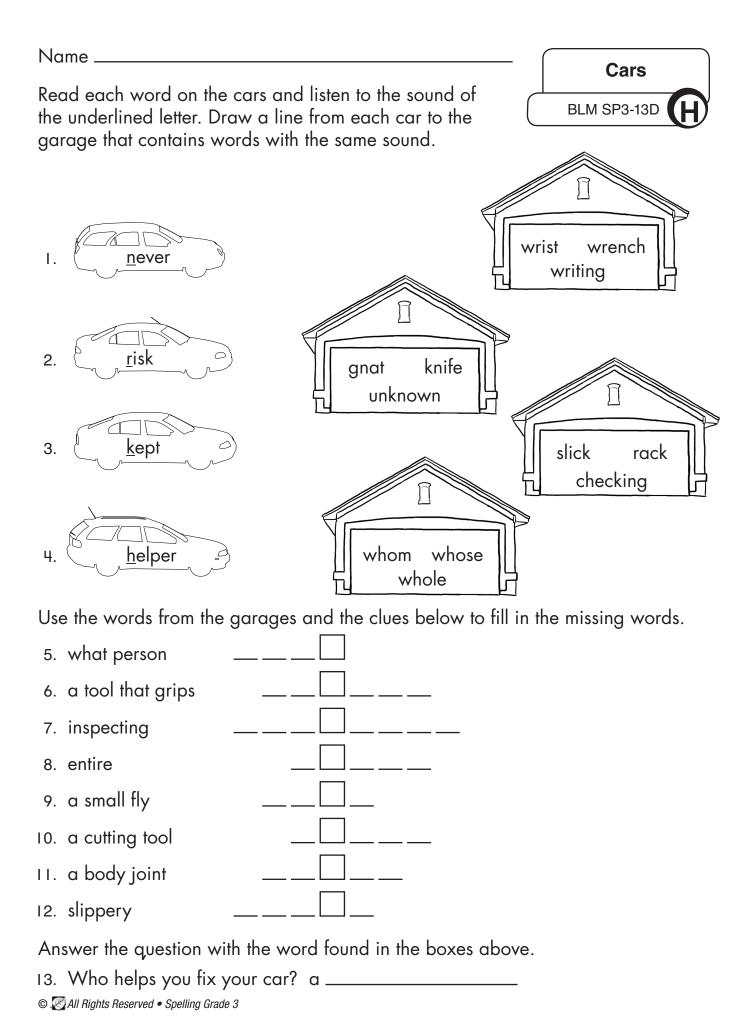
- 1. reach <u>wrong</u>
- 2. hundred <u>whole</u>
- 3. coach slick
- 4. <u>never</u> <u>sign or kneel</u>
- 5. <u>n</u>eighbor <u>sign or kneel</u>

Use the consonant sounds in the box to help with the pronunciation of words with silent letters. Write each word.

Word Bank /r/= wrist /k/= slick /h/= whole /n/= sign, kneel

- 6. /'nat/ <u>gnat</u>
- 7. /'rong/ <u>wrong</u>
- 8. /'nīf/ <u>knife</u>
- 9. /'rak/ <u>rack</u>
- 10. /'hoom/ <u>whom</u>
- II. /'slik/ slick
- 12. /'rench/ wrench

sign slick qnat rack knife kneel wrist knock whole whom whose wrong writing knotted wrench wrecker unknown checking object directions



Cut on the dotted lines.

Lesson 13 Spelling Words I

BLM SP3-13E

sign

slick

gnat

rack

knife

kneel

wrist

knock

whole

whom

whose

wrong

BLM SP3-13F

writing

knotted

wrench

wrecker

unknown

checking

object

directions