



### LANGUAGE ARTS 101 **FUN WITH WORDS**







#### **CONTENTS**

I.	PART ONE	2
	Consonants	
	Short a	
	Short e	
II.	PART TWO	14
	More Consonants	
	Short i	
	Short o	
III.	PART THREE	26
	More Consonants	
	Short u	

Author: Margaret E. Davies, B.S. Mary Ellen Quint, M.A. Editor:

Consulting Editor: Rudolph Moore, Ph.D. Revision Editor: Alan Christopherson, M.S.



Alpha Omega Publications®

804 N. 2nd Ave. E., Rock Rapids, IA 51246-1759

© MCMXCVI by Alpha Omega Publications, Inc. All rights reserved. LIFEPAC, Doc Dickory, Dewey Decimole, Revver, Rikki, and Vicky Dickory are registered trademarks or trademarks of Alpha Omega Publications, Inc. pending registration in the United States Patent and Trademark Office. All rights reserved.

All trademarks and/or service marks referenced in this material are the property of their respective owners. Alpha Omega Publications, Inc. makes no claim of ownership to any trademarks and/or service marks other than their own and their affiliates', and makes no claim of affiliation to any companies whose trademarks may be listed in this material, other than their own.

#### Learn with our friends:





When you see me, I will help your teacher explain the exciting things you are expected to do.



When you do actions with me, you will learn how to write, draw, match words, read, and much more.



You and I will learn about matching words, listening, drawing, and other fun things in your lessons.

### **FUN WITH WORDS**

Learning to listen, read, and write is fun for you.

In this LIFEPAC® you will learn about short vowels.

You will learn about consonants. You will learn to write the letters of the alphabet.



## **Objectives**

- 1. I can listen and follow directions.
- 2. I can tell the sound of short vowels.
- 3. I can tell the sound of consonants.
- 4. I can write the letters of the alphabet.



Write your name.

# I. Part One A a

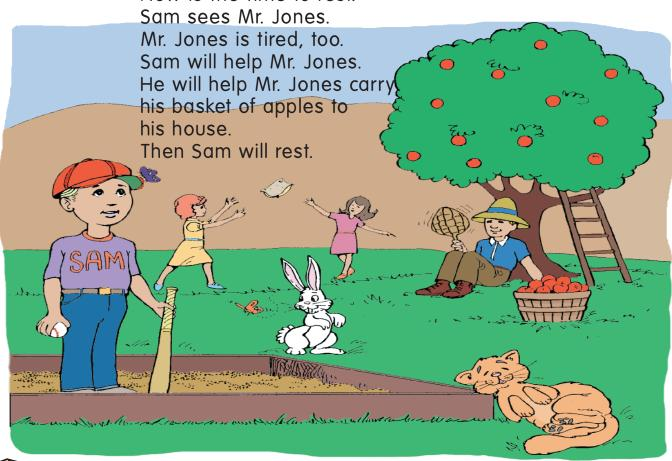


### Circle the pictures with the short <u>/a/</u> sound.

Sam is tired.

His team won the baseball game.

Now is the time to rest.





### Write a short a.



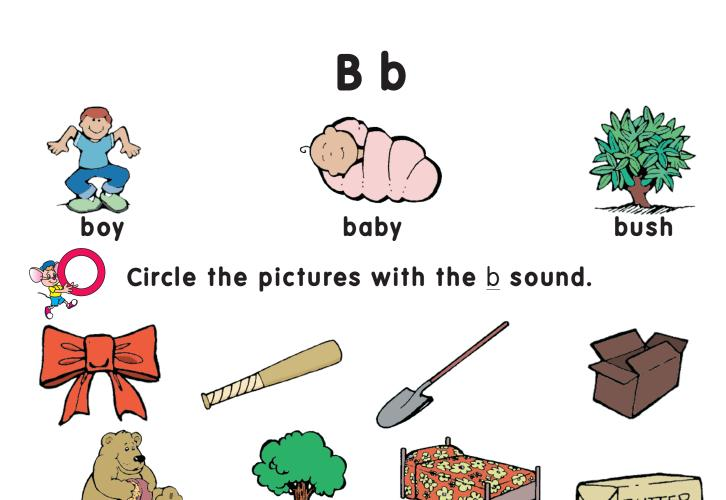






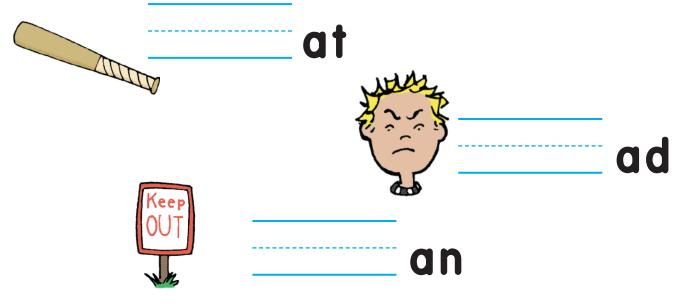
Q

page 2 (two)





Write the letter  $\underline{b}.\,$  Read the words.



page 3 (three)












Circle the pictures that begin with the  $\underline{m}$  sound.



















Write m.











-----

-----